

# 2014 Annual Report to the School Community

**Brunswick East Primary School** 

**School Number: 3179** 



Name of School Principal:	Janet Di Pilla	
Name of School Council President:	Maryanne Clarke	
Date of Endorsement:	28/4/2015	

All Victorian government school teachers meet the registration requirements of the Victorian Institute of Teaching (www.vit.vic.edu.au).

This school meets prescribed minimum standards for registration as regulated by the Victorian Registration and Qualifications Authority (VRQA) in accordance with the Education and Training Reform Act 2006, inclusive of those schools granted an exemption by the VRQA under the 'Student enrolment numbers' and/or 'Curriculum framework for schools - languages program' minimum standards until 31 December 2014.



## **About Our School**

## **School Context**

Brunswick East Primary School (BEPS) is a growing state school, of just over 400 primary students, located approximately 6 kilometers north of Melbourne. We have a long and proud history and a progressive vision for our students growing up in the 21<sup>st</sup> Century. The school staff consists of a Principal and Assistant Principal, the equivalent of 24 full time teachers. 4.6 Educational Support Staff, a variety of Instrumental music staff plus one Educational Psychologist 1 day/week and a Speech Pathologist 1 day/fortnight.

BEPS employs a developmental approach to learning, with high expectations for all. We value philosophical inquiry and a sense of curiosity. Children and teachers work together as communities of learners and our class organisation is based around multi-aged, flexible "Learning Communities" with core "Home Groups" and Specialist classes in Art, Music, Physical Education and Italian.

Our curriculum is differentiated in order to personalise learning. While Numeracy and Literacy are emphasized in line with State and National Curricula, so are the broader goals of personal and social responsibility, creativity, deep thinking and multi-modal communication. Teachers discuss these goals in their professional learning team meetings, using a range of documents such as the Victorian Early years Learning and Development Framework and AusVELs to plan for learning.

Our staff have a high level of commitment and we rely on our strong partnerships with parents to create the great school that BEPS is. We have a strong School Strategic Plan, developed between staff and parents, which will take us through to 2016. Our parent community is very supportive of the students and school and our success relies heavily on the strong partnership with them and the community. While we have a strong focus on numeracy and literacy. We are also working to ensure ongoing improvement in all students' learning through consistent approaches and improved data literacy. We hope to inform and encourage all parents to engage with the school to improve student learning.

## **Achievement**

Teacher assessment and external testing show that students at BEPS receive a high quality education that empowers them to think and prepares them for meaningful and responsible involvement within a variety of communities.

The data shows that our students are performing well. Overall, our students are achieving results that are similar to what you would expect given their background characteristics. Our students continue to do well, and improve, in English and show exceptional growth in Writing. Students' Spelling performance has shown a significant improvement in 2014.

Students' Mathematics performance has shown a continued improvement in 2014 due to continued focus on this area.

## Engagement

BEPS has a very positive atmosphere and culture.

The multi-age, flexible learning spaces for years 1 to 6 are designed to enable quality, enquiry based programs that engage students, encourage them to have high expectations and enable them to learn and to develop positive attitudes to themselves and their learning.

This data shows that our students are well engaged at BEPS in line with students from like schools.

We have continued to have high numbers of students attend regularly and consistently. The reasons for nonattendance are almost entirely illness and extended family holidays.



#### Wellbeing

Through our culture of inquiry and reflection and the core values of Empathy, Creativity, Friendship, Resilience and Wonder, children develop positive attitudes and acquire skills that equip them for their future.

Our wellbeing data for 2014 has improved from 2013 but continues to be lower than expected and is disappointing given the positive atmosphere and culture in the school. Follow-up forums with our students failed to collaborate with these findings and highlighted inconsistencies within the data.

2014 sees Brunswick East PS in a more stable position, however, cramped while waiting for the building of four new learning spaces.

During 2014 we will be reviewing our Wellbeing policies and procedures, and talking to students and parents in an attempt to improve student Wellbeing and transitions in the future.

## **Productivity**

In 2014 we utilized our resources to facilitate growth and improve learning opportunities and facilities at BEPS. We continue to provide a stable and committed staff with whole group planning time and we have increased our numeracy support to staff through the employment of coaches at all year levels.

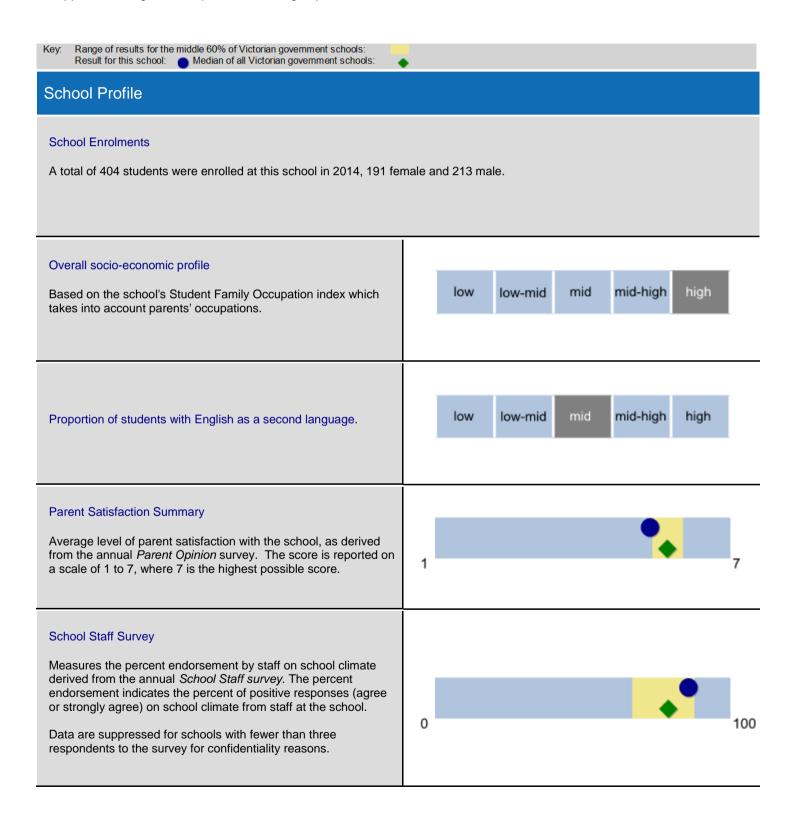
BEPS provides meaningful professional development for all staff to build their capacity to: explicitly teach students at their point of need; develop Inquiry Learning; undertake Action Research; differentiate learning through analysis of a range of assessment data; improve their knowledge of teaching and educational leadership; or improve their knowledge and skills to enable a more efficient running of the school.

For more detailed information regarding our school please visit our website at <a href="http://beps.vic.gov.au/">http://beps.vic.gov.au/</a>

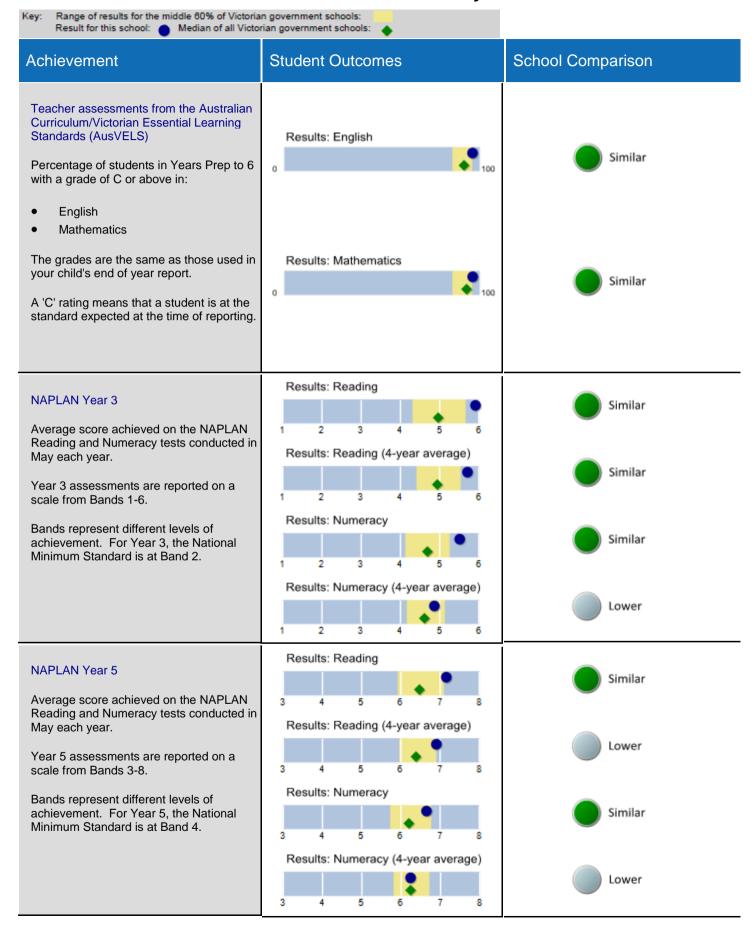


The Government School Performance Summary provides an overview of how this school is performing and how it compares to all other Victorian government schools.

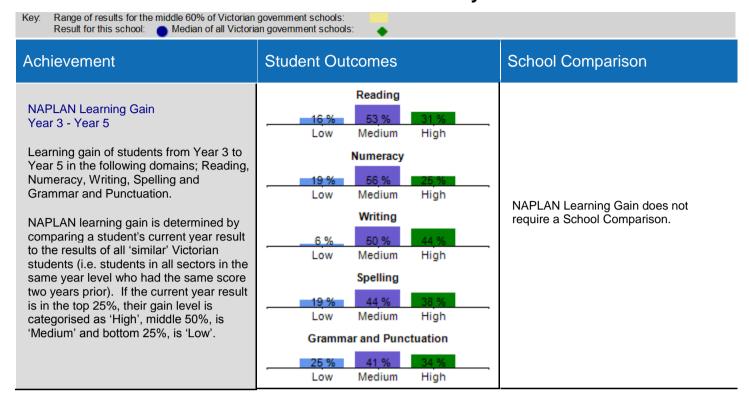
All schools work in partnership with their school community to improve outcomes for children and young people. Sharing this information with parents and the wider school community will foster engagement and collaboration to support further gains and positive learning experiences for all students.



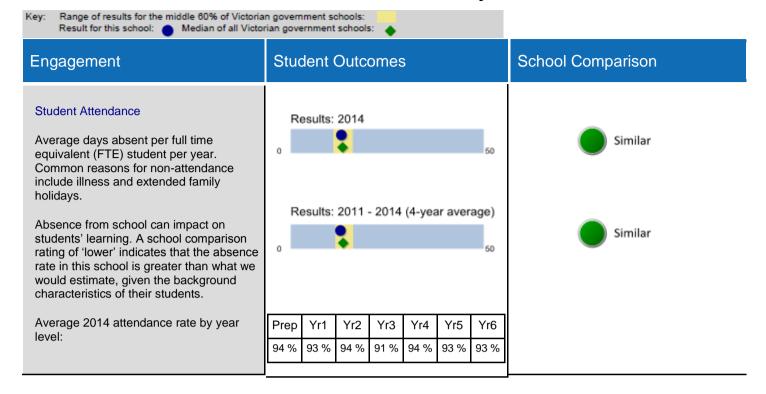




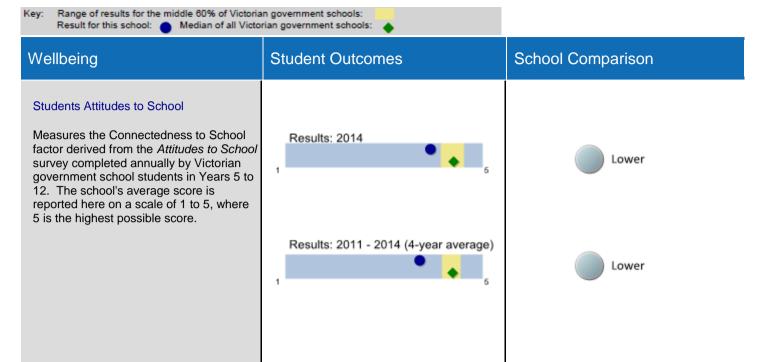














## How to read the Performance Summary

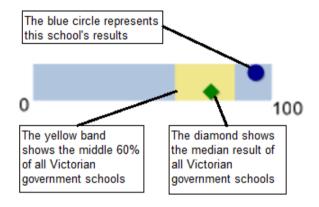
#### What are student outcomes?

Student outcomes show the achievements of students in this school in English and Mathematics. They also show results in national literacy and numeracy tests and, for secondary colleges, the Victorian Certificate of Education (VCE) examinations. They provide important information about student attendance and engagement at school.

For secondary colleges, the Performance Summary also provides information about how many students at this school go on to further studies or full-time work after leaving school.

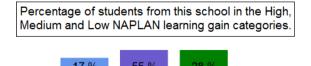
You can see these results for the latest year, as well as the average of the last four years (where available).

The Performance Summary also allows you to compare student outcomes for students at this school with the outcomes of students in all other Victorian government schools.



Additionally, NAPLAN learning gain charts are provided for each of the NAPLAN domains. These compare a student's current year NAPLAN result to the results of all 'similar' Victorian students (i.e. students in all sectors in the same year level who had the same NAPLAN score two years prior).

If the current year result is in the top 25% their gain level is categorised as 'High', the middle 50% is categorised as 'Medium' and the bottom 25% is categorised as 'Low'.



High

Medium

Low

#### What is a School Comparison?

The *School comparison* is a way of comparing school performance that takes into account the different student intake characteristics of each school.

A *School comparison* takes into account the school's academic intake, the socio-economic background of students, the number of Indigenous students, the number of non-English speaking and refugee students, the number of students with a disability, and the size and location of the school.

The School comparison measures show that most schools are doing well and are achieving results that are 'similar' to what we would estimate given the background characteristics of their students. Some schools are doing exceptionally well with the students they have, and have 'higher' performance. Some schools have 'lower' performance after taking into account their students' characteristics – these schools will receive targeted support to ensure that there is improvement.



Looking at both the student outcomes and school comparisons provides important information about what a school is doing well and the areas that require further improvement.

More information on school comparison performance measures can be found at:

http://www.education.vic.gov.au/school/principals/management/pages/performreports.aspx

## What is the meaning of 'Data not available'?

For some schools, there are too few students to provide data. For other schools, there are no students at some levels, so school comparisons are not possible. Newly opened schools have only the latest year of data and no averages from previous years. The Department also recognises the unique circumstances of Specialist, Select Entry, English Language and Community Schools where school comparisons are not appropriate.

#### What is this school doing to improve?

All schools have a plan to improve outcomes for their students. The 'About Our School' statement provides a summary of this school's improvement plan.



## **Financial Performance and Position**

Financial Performance - Operating Statement Summary for the year ending 31 December, 2014

Financial Position as at 31 December, 2014

Revenue	Actual
Student Resource Package	\$2,438,200
Government Provided DE&T Grants	\$226,526
Government Grants Commonwealth	\$81,226
Revenue Other	\$15,036
Locally Raised Funds	\$675,737
<b>Total Operating Revenue</b>	\$3,436,725

Funds Available	Actual
High Yield Investment Account	\$10,771
Official Account	\$302,366
Other Accounts	\$163,343
Total Funds Available	\$476,480

Expenditure	
Student Resource Package	\$2,524,618
Books & Publications	\$3,082
Communication Costs	\$5,687
Consumables	\$60,430
Miscellaneous Expense	\$180,008
Professional Development	\$30,852
Property and Equipment Services	\$163,781
Salaries & Allowances	\$292,291
Trading & Fundraising	\$39,327
Utilities	\$23,680

Financial Commitments	
Operating Reserve	\$30,000
Maintenance - Buildings/Grounds incl SMS<12 months	\$137,301
Cooperative Bank Account	\$163,343
Revenue Receipted in Advance	\$15,681
School Based Programs	\$39,203
Region/Network/Cluster Funds	\$3,060
Repayable to DEECD	\$78,393
Other recurrent expenditure	\$9,500
<b>Total Financial Commitments</b>	\$476,480

Total Operating Expenditure	\$3,323,755
Net Operating Surplus/-Deficit	\$112,970
Asset Acquisitions	\$23

Misc Expenses may include Bank charges, Health and Personal Development, Administration charges, Camp/Excursion costs and Taxation charges.

Salaries and Allowances refers to school-level payroll.

#### Financial performance and position commentary

Brunswick East Primary School is in a strong cash position with surplus funds because of strong fundraising and responsible spending. These funds, through discussion with School Council, have been committed to maintain a staffing reserve to enable the employment of extra teachers and provide time for coaching and professional development in numeracy, literacy, thinking skills and data analysis.

During 2014 we received funding to repair a section of roof on the main building to stop it leaking and restore the area below for use in the Learning Community.

Money has been put aside to repay DEECD, budget for furnishing the new re-locatable building in 2015 and Library, and to replace the perimeter fence/wall along Nicholson Street.